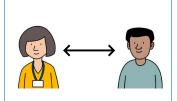
Video consulting with your NHS

A quick guide for patients



Why choose it?



You can still have NHS appointments if you are social distancing or isolating



Your doctor or nurse can see how you are

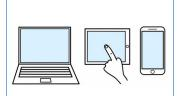


It can save you stress, time and money



Calls are safe and secure

What you need



A charged up computer, tablet or smartphone with a built in camera and microphone



A quiet, well-lit place where you won't be disturbed



A good internet connection

Please turn over

Funders

















Setting up



We will email you or send you a letter with your appointment time and any information you need



We will send you a text message reminder



Make sure you're familiar with the software before your appointment

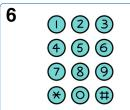


Make a list of questions or issues before the call to help you get the most from your consultation

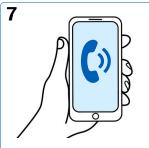
Starting the video call



Start the video call program a few minutes before your appointment, you may have been given a link to click on



You may be asked to confirm your date of birth and a phone number so we can call you if you get cut off



Your doctor or nurse will join you or call you when they are ready



Say hello or wave to your doctor or nurse

The consultation



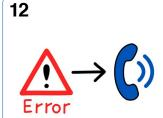
Look at your doctor or nurse's face while you're talking



If all goes well, the call will feel like a face to face appointment



If you want to show us something you can try to use the screen camera



If something goes wrong we'll call you instead

Ending the video call



you like before you go



We'll arrange your next video appointment, prescription or a face to face visit



We'll say goodbye before we go



You can leave your feedback to help us make future consultations better